POWERED LIGHT DUTY CONVEYORS

Accessories








C-Profile variant 28 x 12 mm galvanised Adjustable width and height Includes fastening material




C-Profile variant 28 x 12 mm with material S Adjustable width and height, gentle and gliding Includes fastening material



Round tube variant ø 22 mm galvanised Adjustable width and height Includes fastening material



Head drive with slip-on gear unit



Head drive with intermediate gear unit



Head drive with drum motor

POWERED LIGHT DUTY CONVEYORS Accessories





Centre drive with drum motor

POWERED LIGHT DUTY CONVEYORS

Accessories

REDIRECTORS





Redirector ø 35 mm




Cutter edge ø 13 mm



Cutter edge ø 8 mm





with screw foot



Bipod support Type Aluminium, telescoping

With screw foot

Various heights available:

SH = 240	-	410 mm
SH = 340	-	610 mm
SH = 540	-	1.010 mm
SH = 740	-	1.410 mm

